

Fundraising Success Activation Kickoff



Today's Hosts





Antonicia Bishop

Client Support Manager



Kira Hale

Client Support Associate

What We'll Cover



- Understanding Your Product & Services
- **O2** Your Knowledge Base
- 03 Dashboard & Donations
- 04 Your Fundraising Journey & Foundation Setup Checklist
- 05 Ready, Set, Launch! 🚀 🚀
- 06 Next Steps


Housekeeping Reminders



- Submit questions in the Q&A as we go so we don't lose track
 of it in the chat
- You will have access to this complete presentation deck
- There will be a dedicated Q&A at the end so please be sure to stick around

Your Product & Services

- A donation form that accepts crypto, stock, card, and donor advised funds (DAFs)
- Automatic donor receipts & tax documentation
- White glove Private Client Services
- 24/7 Access to donor data and reporting though your Dashboard
- Personalized donation profile page on The Giving Block's website
- Inclusion in Impact Index Funds, match funds & fundraising campaigns
- Access to integrations & partnerships and much more!



Custom 365 Fundraising Plans











Assessment

The process begins with you and your team completing a survey so we can get a clearer profile of your organizational strategy and needs.



Customization

Our team of expert strategists will then analyze your survey data and develop a tailored annual non-cash asset fundraising plan to guide your organization forward over the next year.

1:1 Meeting

Your strategist will then personally deliver your 365 Fundraising Plan in an interactive virtual 60-minute session with your team, gathering feedback along the way.

Launch!

Your strategist will then refine your strategy using the feedback and new data gleaned in your kickoff session and deliver a final 365 Fundraising Plan ready for you to execute.

Growth

At your six-month mark in your journey, your strategist will schedule a 60-minute check-in to review profess and fine-tune the next six months of your 365 Fundraising Plan for success.



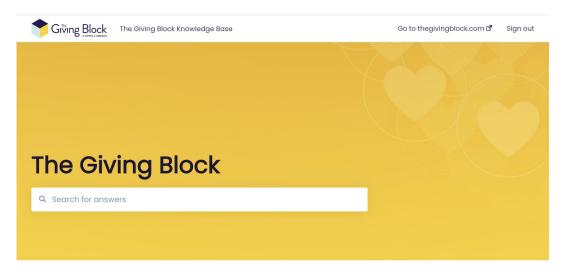


We Are Here to Support You!

Support@thegivingblock.com

Based on your subscription package, you may also have a dedicated **fundraising strategist** for additional strategic support.

Knowledge Base



Support & FAQs

Helpful information covering The Giving Block's products and services and basics of crypto. Contact support@thegivingblock.com with any questions!

See all articles →

Get Started

New to The Giving Block? Start your journey here! This section is key to helping you successfully prepare to navigate the fundraising world with TGB.

See all articles →

Simplify

Fundraising, marketing and social media guides to get your team started with crypto and stock at The Giving Block.

See all articles →

Your first stop for on-demand resources covering general FAQs for The Giving Block services to Crypto Philanthropy and Non-Cash Assets strategy and education.

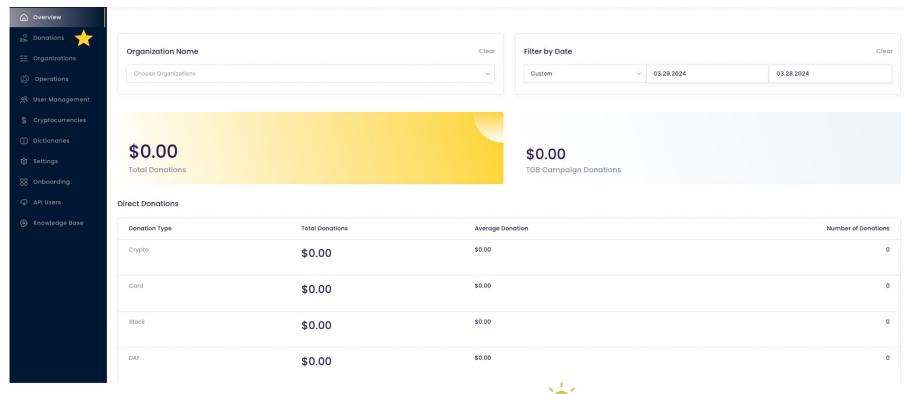
If you or a member of your team needs access to log in to the Knowledge Base please send an email to support@thegivingblock.com with the following information: First Name, Last Name, Email address, Job Title, and Organization Name.

learn.thegivingblock.com/knowledge

When You Select a Tile in the Knowledge Base



The Giving Block Dashboard



Client - Can view donation & donor information only **Client Manager** - Can view donation & donor information,
request new users, <u>PLUS</u> donation form customization <u>and more</u>.

Pro Tip: Date filters matter! Make sure you select the appropriate date range based on your data needs

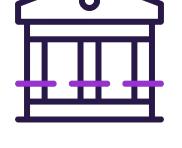
Transaction CSV Reports

Guide to access and download your CSV reports:

- Click on Transactions CSV Report
- Select the date ranges for your donor data reporting needs
- Click "download"
- CSV file downloads with details like below.
- If your organization accepts anonymous gifts all the data about the donor will say N/A.

Transaction ID	Transaction Date	Transaction Tin	Organization Name	Currency	Amount	Payment Type	Gross amount	Total Fees	Net Amount	Donor Name	Donor Email	Donor Address	City	Zipcode	State	Country	TXID
#	Date	Time	Name	Туре	Amount of Crypt	Crypto	\$	%	\$	Name	Email	Address	City	Zip	State	Country	TXID#
#	Date	Time	Name	Туре	Amount of Crypt	Crypto	\$	%	\$	Name	Email	Address	City	Zip	State	Country	TXID#
#	Date	Time	Name	Туре	Amount of Crypt	Crypto	\$	%	\$	Name	Email	Address	City	Zip	State	Country	TXID#
#	Date	Time	Name	Туре	Amount of Crypt	Crypto	\$	%	\$	Name	Email	Address	City	Zip	State	Country	TXID#
#	Date	Time	Name	Туре	Amount of Crypt	Crypto	\$	%	\$	Name	Email	Address	City	Zip	State	Country	TXID#
#	Date	Time	Name	Туре	Amount of Crypt	Crypto	\$	%	\$	Name	Email	Address	City	Zip	State	Country	TXID#
#	Date	Time	Name	Туре	Amount of Crypt	Crypto	\$	%	\$	Name	Email	Address	City	Zip	State	Country	TXID#
#	Date	Time	Name	Туре	Amount of Crypt	Crypto	\$	%	\$	Name	Email	Address	City	Zip	State	Country	TXID#
#	Date	Time	Name	Туре	Amount of Crypt	Crypto	\$	%	\$	Name	Email	Address	City	Zip	State	Country	TXID#
#	Date	Time	Name	Туре	Amount of Crypt	Crypto	\$	%	\$	Name	Email	Address	City	Zip	State	Country	TXID#





Tax Receipts

- Your tax receipt is customized with your name, logo, EIN, address, and mission statement.
- All donors automatically receive a tax receipt immediately after their donation, provided they provide their email address in the donation form.
- Any additional thank yous from your organization should only recognize the donation in the quantity of asset given. For example, "Thank you for your donation of 1.2 ETH."
- For DAF donations Donors will receive their receipt from the financial institution when they moved their money to the DAF originally. The Giving Block will send an acknowledgement of the donation.



Remember! Crypto and stock assets are subject to change in value, so you only want to recognize the amount donated





Mental Health Impact Index Fund Receipt

8910 Purdue Road Suite 555 Indianapolis IN United States 46268

Tax ID #: 35-2129262 DATE: N/A

Your Tax Receipt

FULL NAME: Anonymous Donor

ADDRESS: N/A

CITY: N/A

STATE: N/A

COUNTRY: N/A

ZIPCODE: N/A

RECEIPT ID: N/A

TRANSACTION ID: N/A

ITEM: Online Cryptocurrency Donation

OTY: N/A

FUNDS DESIGNATION: N/A

FOR YOUR TAX PURPOSES: Your donation is tax deductible to the extent allowed by law. Please save this letter for your tax records as confirmation of your donation. No goods or services were provided in exchange for this donation. If you have any questions, please email support@theqivinqblock.com.

Donation Schedule

U.S Clients now have the option to receive IIFs, matches and stock donations via ACH. Find out how!

CRYPTO

- ACH transfers initiated weekly on Tuesday's with a minimum threshold of \$50
- Your bank statement will show "Gemini" for the ACH crypto donations

STOCK

- Gifts come via check or ACH as an FBO "For Benefit Of" to your organization from The Giving Block's DAF - Ren
- Receiving stock funds is determined by the donor's broker process of moving the shares, which can take 2-3 weeks

DONOR ADVISED FUNDS

- Gifts come via check or ACH through the donors DAF provider; Sample check <u>here</u>
- Funds are received between 1-3 weeks depending on provider.
- Each donation is associated with a Chariot ID listed in the grant note and your Dashboard

CARDS

- Donations are settled daily and funds are sent to your bank account via ACH during that time
- Your bank statement will show "Shift4" (our parent company)

Impact Index Funds (IIFs), Matches & Emergency Funds

- U.S. Clients Funds via check or ACH monthly given \$50 minimum threshold is met through Ren
- International Clients Funds sent 2X/year through CAF America (Charities Aid Foundation America) given \$1,000 minimum threshold is met



Your Fundraising Journey



02

03

Onboarding

Setup and compliance approval.

Learn

Get to know your products and services at The Giving Block.

Prepare

Setup your digital presence and get ready.


Launch

Hello world - we take crypto, stock & DAFs

Checklist



Complete New Client Form



Connect Bank Account

Checklist



Understand your Services



Log into your Knowledge Base



Access your Dashboard

Checklist



Build your giving webpages

$\overline{}$	_
)	Ľ
_	

Oonation Page Audit



Social Media and Announcement Plan

Checklist



Announce to the world!

	The Giving Block Campaign
\cup	Participation

rticipation Begin your Fundraising



Journey

Fundraising Foundation Setup Checklist

Your fundraising foundation setup checklist is the essential guide that will walk your organization through all the steps needed to launch your new fundraising program and announce to the world that you now accept these new types of giving assets.

Where to Find the Checklist

https://go.thegivingblock.com/activation-checklist



Welcome to The Giving Block!

Follow the instructions below to set your team and donors up for a successful non-cash asset giving experience.

- Complete the items in the checklist below, submitting each portion when you are complete.
- If you get stuck, submit your questions to <u>support@thegivingblock.com</u> and an expert will help you complete the item.
- Once every task has been completed, a member from our support team will connect with you to confirm the successful setup of your non-cash asset fundraising operation.

0.00%

Create Your Donation Pages

Create your optimized non-cash asset giving page(s) — Crypto, Stock and DAF — add your donation form and choose one track below.

READ THE GIVING PAGE STARTER GUIDE

Choose Your Option:



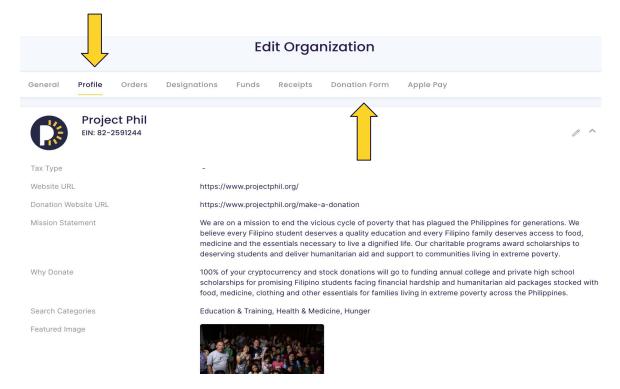
RECOMMENDED! Create individual pages optimized for Crypto, Stock

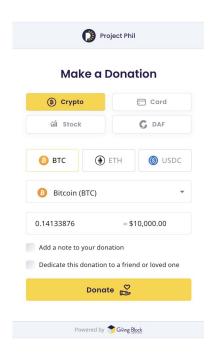


Combined Page
Create one optimized general giving
page on your website for Crypto,
Stock and DAF.

Submit Pages

Your Donation Form & Code



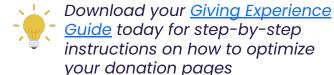


NOTE: Dashboard Client Managers have permissions set to customize and pull your organization's donation form & code. You can update which asset appears first through clicking on "Advanced Settings" in Donation Form.

Be Accessible & Discoverable!

Additional Examples of Success

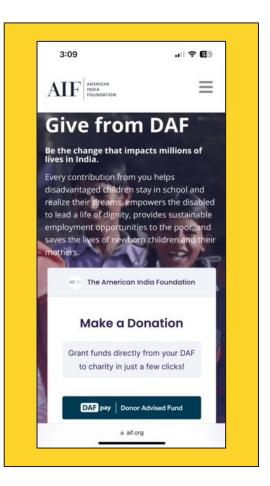
- <u>Pediatric Cancer Research</u>
 <u>Foundation</u>
- Operation Broken Silence
- The Water Project
- CARE
- Project HOPE



*Single Asset Donation Form
Recommended







Ways to Give

Mobile Optimization



READY SET LAUNCH!



Invite Your Donors

It's time to announce that you accept crypto, stock and DAFs to fuel your mission!



Your Audience:

- Current organizational donors and supporters
- Social media followers and audiences
- Leadership
- Community partners
- Broader global audience online



Your Channels:

- Social Media and Online
 - Crypto donors are online!
 - Twitter is the main place for crypto holders
- Email
- Blog Post
- Press Release
- Include it in your next Donor Newsletter
- Don't forget Word of Mouth opportunities like board and committee meetings and events!

Your Donor Funnels



Googleability

- SEO Crypto Donation Page
- Blog Posts
- Press Releases
- Crypto Fund Landing Pages



Current Donor or Key Stakeholder Pools

- Alumni Groups
- Junior Boards
- Corporate Partners
- Gaming Donors



Social Media Channels

- Twitter
- Twitter Spaces
- LinkedIn
- Discord
- Reddit

The Giving Block Donor Funnels



The Crypto Giving
Pledge



Crypto Adoption Fund & Impact Index Funds







Partnership & Integrations


Hone Your Message

Team up and prepare your plan to announce your acceptance of non-cash assets!

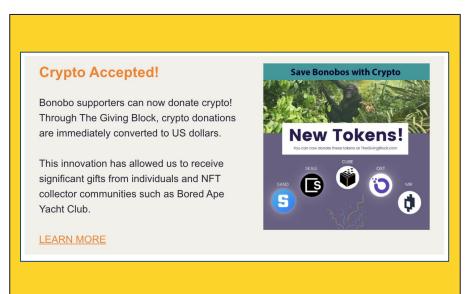
Your Message:

- We now accept cryptocurrency, stock and donor advised funds!
- There is another way to give to your organization
- Tax incentives of crypto gifts
- Include your mission
- Include a link to your crypto/stock/DAF giving webpages with the donation form
- Use creative images that connect with crypto audiences
- On Twitter and Social Media
 - Include strategic hashtags #crypto #bitcoin #cryptoisgood #cryptocurrency
 - Tag @TheGivingBlock so we can amplify!
- For blogs, press releases, emails, and newsletters, include a crypto contact
- Don't forget to mention anything urgent that is specific to your organization

Launch Success Examples









Email to Donors





PRO TIP: When there are major changes in the market (like the current bull run), we encourage you to re-launch your fundraising program and roll out another announcement

Resource: Modern Philanthropy Insider





Keep an eye out for our upcoming 2024 Annual Report on Crypto Philanthropy. We're releasing the comprehensive report later this week, and can't wait to share our findings with you, from statistics and top cryptocurrencies donated to strategic recommendations based on the past year and the current market sentiment.

Sign up for our Q1 All-Client Webinar on March 4th to hear first-hand insights from The Giving Block's Co-Founder Pat Duffy.

Inside This Issue

- Q1 All Client Webinar: During our <u>March 4th webinar</u>, we are presenting insights from our 2024 Annual Report on Crypto Philanthropy, plus fundraising strategies for the year ahead.
- Resource of the Week: Learn how to <u>customize your donation form</u> and make it your own.
- Client Success Spotlight: Variety the Children's Charity will receive proceeds from a Web3/NFT art exhibit.
- In the News: With 91% of Bitcoin holders now in profit, it's a great time to engage with crypto donors.
- Client Support Office Hours: Join us on <u>March 5th</u> to review Impact Index Fund reporting.

Your weekly all client communication that hits your inbox <u>every Tuesday</u>

- Upcoming strategy webinars
- Key product and package updates
- Insights into how other clients are engaging
- To-date market news
- And much more!

Your Next Steps Checklist



- Complete your <u>Fundraising Foundation Setup Checklist</u>
- ☐ Verify the giving assets within your donation form are correct
- If you are a client with an <u>Accelerate</u> subscription, please complete your Opportunities Landscape Analysis for Asset Fundraising (OLAAF) survey so you can receive your custom 365 fundraising plan.
- Once you've created your giving pages, email the Support Team for a complimentary audit
- Ensure you and your colleagues have login credentials for the Knowledge Base <u>AND</u>
 Dashboard
- Add support@thegivingblock.com, no reply and notification@thegivingblock.com to your safe sender list to receive important client updates



The Giving Block 2024